Status of Women

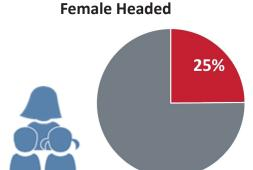
Portage County





Demography Highlights	Portage		Ohio	
Population of women^	82,822	%	5,923,675	
Children (under age 18)	15,446	18.6%	21.7%	
Childbearing Age (18-44)	31,700	38.3%	33.4%	
Middle Age (45-64)	22,579	27.3%	27.3%	
Senior (65+)	13,097	15.8%	17.6%	
Race & Ethnicity	Count	%	%	
White	75,072	90.6%	81.7%	
Black/African-American	3,516	4.2%	12.6%	
Other race reported	4,234	5.1%	5.8%	
Hispanic/Latino (of any race)	1,424	1.7%	3.4%	

Households with Children Households with Children,



Female-headed households are more than twice as likely as all Ohio **households** to live in poverty.

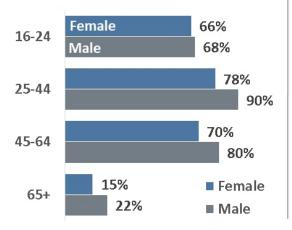
Educational Attainment

Higher educational attainment among women is associated with higher wages, lower rates of domestic abuse and healthier families.

Less than	HS HS Diploma	Some College	Associate's	Bachelor's	Graduate
8%	35%	20%	8%	17%	11%

Workforce Indicators

Labor Force Participation, by Age^ Labor force participation describes the proportion of people who are employed or seeking employment, compared to the total population in that age range.



Gender Wage Ratio

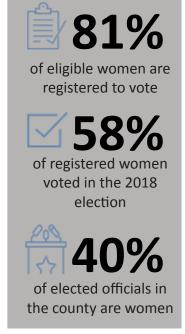
The median earned income for women is \$37,325. On average, women earn \$0.74 of every dollar that men earn in Portage County, and half of working women earn even less.





About 1 in 5 Portage County STEM jobs – in science, technology, engineering or math – are held by women.

Civic Representation



[^] age ranges within this fact sheet reflect youth, childbearing years, middle and older age **Sources:** 2017 ACS 5-Year Estimates; MatriotsOhio.com; TargetSmart

Status of Women

Portage County



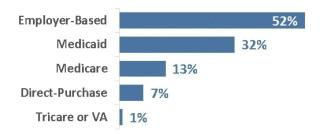


Health & Wellness Indicators



Women in the county have access to a safety net health center that is community-based and provides services to all residents, including those without insurance.

91.9% of working-age women in Portage County have health insurance.





The age-adjusted chronic disease mortality rate for women in the county is higher than for women across the state. This mortality rate includes cancers, stroke, diabetes, kidney disease, lower respiratory disease and heart

disease.

Maternal Health

Teen pregnancies are overwhelmingly unplanned and impact education completion and future earnings. Preterm birth is associated with maternal smoking, infection, chronic disease and chronic maternal stress and is a driver of infant mortality.

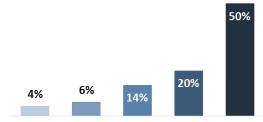
	Portage	Ohio
Preterm Birth percent of live births at <37 weeks	11.3%	12.2%
Teen Birth Rate births per 1,000 females, ages 15-19	10.1	24.8

Women Living with a Disability, by Age^

As women age, their rate of disability increases, rendering them more likely to need caregiving and less able to play this role in their families.



Cervical cancers are largely preventable and can be diagnosed early by Pap tests. Yet about 4 in 10 diagnoses of cervical cancer among women in the county are late stage, when risk of mortality is higher.



< Age 18 Ages 18-34 Ages 35-64 Ages 65-74 Ages 75+

Poverty		Ohio		
	Women - Count	Women %	Men %	Women %
Living below poverty (total)^	13,152	16.7%	12.3%	16.2%
Children (under age 18)	3,138	20.6%	16.9%	21.4%
Childbearing Age (18-44)	6,847	24.2%	17.2%	20.3%
Middle Age (45-64)	2,302	10.2%	7.0%	11.3%
Senior (65+)	865	6.8%	3.5%	9.5%
Living in deep poverty	5,915	7.5%	5.7%	7.4%

[^] age ranges within this fact sheet reflect youth, childbearing years, middle and older age

Sources: 2017 ACS 5-Year Estimates; Ohio Cancer Incidence Surveillance System; OhioCHC.org; Ohio Bureau of Vital Statistics, ODH